Lansdowne Drinking Water System

Waterworks # 210001022 System Category – Large Municipal Residential

Annual Report

Reporting Period of January 1st – December 31st 2021

Issued: February 18, 2022

Revision: 0

Operating Authority:



This report has been prepared to satisfy the annual reporting requirements in O. Reg. 170/03 Section 11 and Schedule 22

Table of Contents

Annual Report	. 1
Report Availability	. 1
Compliance Report Card	. 1
System Process Description	. 1
Raw Source	. 1
Treatment	. 1
Distribution	. 2
Treatment Chemicals used during the reporting year	2
Summary of Non-Compliance	. 2
Adverse Water Quality Incidents	. 2
Non-Compliance	. 2
Non-Compliance Identified in a Ministry Inspection	. 2
Flows	. 3
Raw Water Flows	.3
Well #1 - Flows	3
Well #1 - Maximum Flow Rates	3
Well #2 - Flows	4
Well #2 - Maximum Flow Rates	4
Treated Water Flows	. 5
Treated Flows	5
Annual Total Flow Comparison	5
Regulatory Sample Results Summary	6
Microbiological Testing	. 6
Operational Testing	. 6
Inorganic Parameters	. 6
Schedule 15 Sampling:	7
Organic Parameters	. 7
Additional Legislated Samples	.9
Major Maintenance Summary	. 9
WTRS Submission Confirmation	Α

Report Availability

As Lansdowne's drinking water system is considered a large municipal residential system under O. Reg. 170/03, this report must be made available to the public. It can be found at the Township of Leeds and the Thousands Islands municipal office located at 1233 Prince Street, Lansdowne, Ontario and on the Township website (www.leeds1000islands.ca).

Compliance Report Card

Compliance Event	# of Events
Ministry of Environment Inspections	1
Ministry of Labour Inspections	0
QEMS External Audit	1
AWQI's/BWA	0/0
Non-Compliance	0
Spills	0
Watermain Breaks	0

System Process Description

Raw Source

Lansdowne's drinking water is drawn from two groundwater production wells. Well #1 is situated inside the water treatment plant, which is located at 21 Church Street in Lansdowne. Well #2 is located in a building approximately 150 meters north of the water treatment plant. Both wells are 200 mm in diameter with submersible pumps rated at 8.3 L/s. They were both drilled in 1975 to a depth of 50 m. Lansdowne's well supply is considered groundwater under the direct influence of surface water (GUDI).

Treatment

Raw water from the wells water flows through three parallel filter trains. Each filter train consists of a series of three filters: coarse, medium, and fine. The filters remove particulate matter greater than 1 micron in size. The water then passes through one of two ultra violet (UV) reactors for primary disinfection. UV intensity is monitored continuously. Sodium hypochlorite is then injected by one of two chemical metering pumps to provide secondary disinfection. Treated water leaving the plant is continuously monitored for flow, chlorine residual and turbidity.

Rev. 0 | Issued: 18-Feb-2022 | Page | 2

Distribution

Watermains in the village were originally installed in 1976. The majority of the mains are composed of polyvinyl chloride (PVC). The distribution system has one standpipe located approximately 150 meters from the water treatment plant with a storage capacity of approximately 2,700 m³. The standpipe provides for peak hour demands and fire flows.

Treatment Chemicals used during the reporting year

Chemical Name	Use	Supplier
Sodium Hypochlorite	Disinfection	Brenntag

Summary of Non-Compliance

Adverse Water Quality Incidents

Date	AWQI#	Location	Problem	Details	Corrective Action Taken

Non-Compliance

Legislation	requirement(s) system failed to meet	duration of the failure (i.e. date(s))	Corrective Action	Status

Non-Compliance Identified in a Ministry Inspection

Legislation	requirement(s) system failed to meet	duration of the failure (i.e. date(s))	Corrective Action	Status

Flows

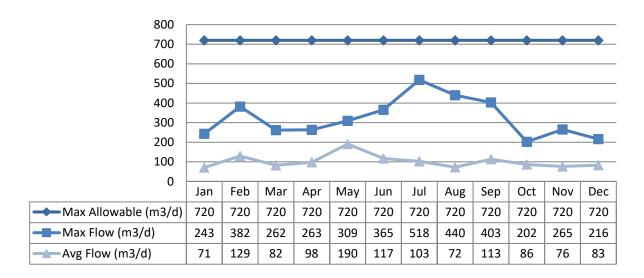
Lansdowne's drinking water system is operating on average under half the rated capacity.

Raw Water Flows

Raw water flows are regulated under the Permit to Take Water (PTTW). Raw flow data for 2021 was submitted to the Ministry electronically under Permit # 0262-8RRQA4. The submission confirmation can be found attached in Appendix A.

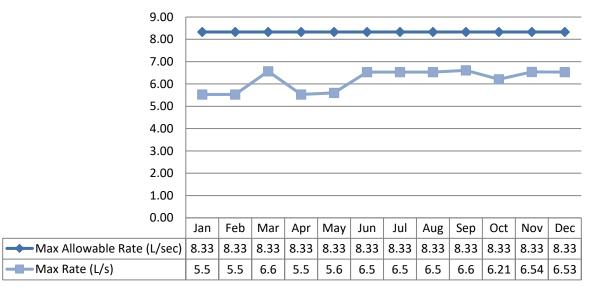
Well #1 - Flows

Max. Allowable Flow - PTTW



Well #1 - Maximum Flow Rates

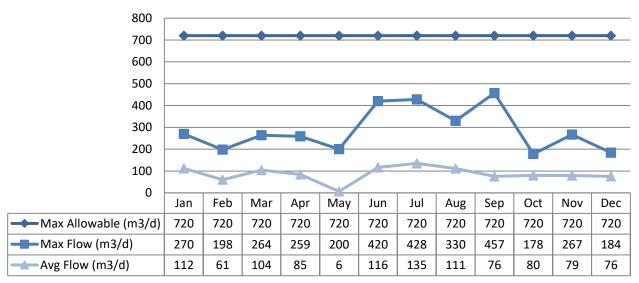
Max. Allowable Rate - PTTW



Rev. 0 <u>Issued: 18-Feb-2022</u> Page | **4**

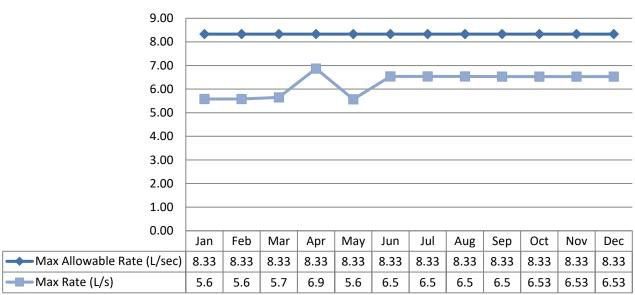
Well #2 - Flows

Max. Allowable Flow - PTTW



Well #2 - Maximum Flow Rates

Max. Allowable Rate - PTTW

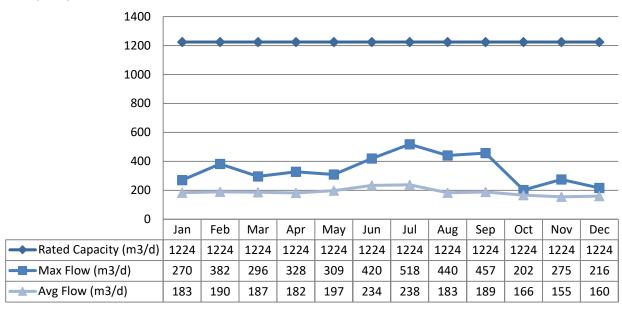


Treated Water Flows

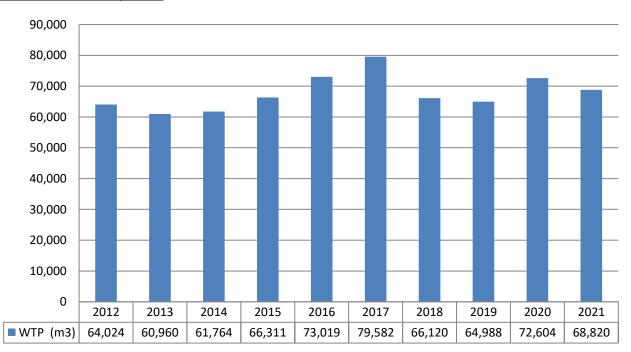
Treated water flows are regulated under the Municipal Drinking Water Licence (MDWL).

Treated Flows

Rated Capacity - MDWL



Annual Total Flow Comparison



Regulatory Sample Results Summary

Microbiological Testing

	No. of Samples Collected	Range of E.	Range of E.Coli Results		Range of Total Coliform Results		Range of HPC Results	
		Min	Max	Min	Max	Min	Max	
Raw Water	104	0	0	0	56	n/a	n/a	
Treated Water	52	0	0	0	0	10	60	
Distribution Water	104	0	0	0	0	10	30	

Operational Testing

	No. of Samples	Range o	f Results
	Collected	Minimum	Maximum
Turbidity, In-House (NTU) - RW1	12	0.18	0.84
Turbidity, In-House (NTU) - RW2	12	0.15	0.60
Turbidity, On-Line (NTU) - Filt1	8760	0	0.84
Turbidity, On-Line (NTU) - Filt2	8760	0	0.98
Turbidity, On-Line (NTU) - Filt3	8760	0	0.78
Free Chlorine Residual, On-Line (mg/L) - TW	8760	0.89	5.00
Free Chlorine Residual, On-Line (mg/L) - DW	8760	0.34	2.17
Free Chlorine Residual, DW Field (mg/L) - DW	106	0.50	1.86
UV Intensity (W/m²)	8760	44	n/a
UV Transmittance (%)	24	88.3	97.2

NOTE: Spikes recorded by on-line instrumentation were a result of air bubbles and various maintenance/calibration activities. All spikes are reviewed for compliance with O. Reg. 170/03

Inorganic Parameters

These parameters are tested as a requirement under O. Reg. 170/03. Sodium and Fluoride are required to be tested every 60 months. Nitrate and Nitrite are tested quarterly and metals are tested annually as required under O. Reg. 170/03. In the event any parameter exceeds half the maximum allowable concentration the parameter is required to be sampled quarterly.

- MAC = Maximum Allowable Concentration as per O. Reg. 169/03
- MDL = Below the laboratory detection level

	Sample Date	Sample Result	MAC	No. of Exceedances	
	(yyyy/mm/dd)	Sample Result	IVIAC	MAC	1/2 MAC
Treated Water					
Antimony: Sb (ug/L) - TW	2021/01/11	<mdl 0.1<="" td=""><td>6.0</td><td>No</td><td>No</td></mdl>	6.0	No	No
Arsenic: As (ug/L) - TW	2021/01/11	<mdl 0.1<="" td=""><td>10.0</td><td>No</td><td>No</td></mdl>	10.0	No	No
Barium: Ba (ug/L) - TW	2021/01/11	135	1000.0	No	No
Boron: B (ug/L) - TW	2021/01/11	9	5000.0	No	No
Cadmium: Cd (ug/L) - TW	2021/01/11	<mdl 0.015<="" td=""><td>5.0</td><td>No</td><td>No</td></mdl>	5.0	No	No
Chromium: Cr (ug/L) - TW	2021/01/11	<mdl 2.0<="" td=""><td>50.0</td><td>No</td><td>No</td></mdl>	50.0	No	No
Mercury: Hg (ug/L) - TW	2021/01/11	<mdl 0.02<="" td=""><td>1.0</td><td>No</td><td>No</td></mdl>	1.0	No	No

	Sample Date			No. of Exc	eedances
	(yyyy/mm/dd)	Sample Result	MAC	MAC	1/2 MAC
Selenium: Se (ug/L) - TW	2021/01/11	<mdl 1.0<="" td=""><td>50.0</td><td>No</td><td>No</td></mdl>	50.0	No	No
Uranium: U (ug/L) - TW	2021/01/11	1.40	20.0	No	No
Additional Inorganics					
Fluoride (mg/L) - TW	2017/01/11	0.4	1.5	No	No
Nitrite (mg/L) - TW	2021/01/11	<mdl 0.1<="" td=""><td>1.0</td><td>No</td><td>No</td></mdl>	1.0	No	No
Nitrite (mg/L) - TW	2021/04/06	<mdl 0.1<="" td=""><td>1.0</td><td>No</td><td>No</td></mdl>	1.0	No	No
Nitrite (mg/L) - TW	2021/07/22	<mdl 0.1<="" td=""><td>1.0</td><td>No</td><td>No</td></mdl>	1.0	No	No
Nitrite (mg/L) - TW	2021/10/25	<mdl 0.1<="" td=""><td>1.0</td><td>No</td><td>No</td></mdl>	1.0	No	No
Nitrate (mg/L) - TW	2021/01/11	0.9	10.0	No	No
Nitrate (mg/L) - TW	2021/04/06	0.8	10.0	No	No
Nitrate (mg/L) - TW	2021/07/22	1.5	10.0	No	No
Nitrate (mg/L) - TW	2021/10/25	1.0	10.0	No	No
Sodium: Na (mg/L) - TW	2017/01/11	66.3	20*	n/a	n/a

^{*}There is no "MAC" for Sodium. The aesthetic objective for sodium in drinking water is 200 mg/L. The local Medical Officer of Health should be notified when the sodium concentration exceeds 20 mg/L so that this information may be communicated to local physicians for their use with patients on sodium restricted diets.

Schedule 15 Sampling:

The Schedule 15 Sampling is required under O. Reg. 170/03. This system is under a reduced sampling schedule. Next lead sample to be taken June 2022. No plumbing samples were collected.

Distribution System	Number of Sampling	Number of Samples Range of Results		f Results	MAC	Number of
Distribution System	Points	realiser of samples	Minimum	Maximum	(ug/L)	Exceedances
Alkalinity (mg/L)	4	4	266	309	n/a	-
pН	4	4	7.04	7.59	n/a	-
Lead (ug/l)	0	0			10	

Organic Parameters

These parameters are tested annually as a requirement under O. Reg. 170/03. In the event any parameter exceeds half the maximum allowable concentration the parameter is required to be sampled quarterly.

- MAC = Maximum Allowable Concentration as per O. Reg. 169/03
- MDL = Below the laboratory detection level

	Sample Date	Sample Result	MAC	Number of Exceedances	
	(yyyy/mm/dd)			MAC	1/2 MAC
Treated Water					
Alachlor (ug/L) - TW	2021/01/11	<mdl 0.3<="" td=""><td>5.0</td><td>No</td><td>No</td></mdl>	5.0	No	No
Atrazine + N-dealkylated metabolites (ug/L) - TW	2021/01/11	MDL< 0.5	5.0	No	No
Azinphos-methyl (ug/L) - TW	2021/01/11	<mdl 1.0<="" td=""><td>20.0</td><td>No</td><td>No</td></mdl>	20.0	No	No
Benzene (ug/L) - TW	2021/01/11	<mdl 0.5<="" td=""><td>1.0</td><td>No</td><td>No</td></mdl>	1.0	No	No
Benzo(a)pyrene (ug/L) - TW	2021/01/11	<mdl 0.006<="" td=""><td>0.01</td><td>No</td><td>No</td></mdl>	0.01	No	No
Bromoxynil (ug/L) - TW	2021/01/11	<mdl 0.5<="" td=""><td>5.0</td><td>No</td><td>No</td></mdl>	5.0	No	No

	Sample Date (yyyy/mm/dd)	Sample Result	MAC	Number of Exceedances	
				MAC	1/2 MAC
Carbaryl (ug/L) - TW	2021/01/11	<mdl 3.0<="" td=""><td>90.0</td><td>No</td><td>No</td></mdl>	90.0	No	No
Carbofuran (ug/L) - TW	2021/01/11	<mdl 1.0<="" td=""><td>90.0</td><td>No</td><td>No</td></mdl>	90.0	No	No
Carbon Tetrachloride (ug/L) - TW	2021/01/11	<mdl 0.2<="" td=""><td>2.0</td><td>No</td><td>No</td></mdl>	2.0	No	No
Chlorpyrifos (ug/L) - TW	2021/01/11	<mdl 0.5<="" td=""><td>90.0</td><td>No</td><td>No</td></mdl>	90.0	No	No
Diazinon (ug/L) - TW	2021/01/11	<mdl 1.0<="" td=""><td>20.0</td><td>No</td><td>No</td></mdl>	20.0	No	No
Dicamba (ug/L) - TW	2021/01/11	<mdl 10.0<="" td=""><td>120.0</td><td>No</td><td>No</td></mdl>	120.0	No	No
1,2-Dichlorobenzene (ug/L) - TW	2021/01/11	<mdl 0.5<="" td=""><td>200.0</td><td>No</td><td>No</td></mdl>	200.0	No	No
1,4-Dichlorobenzene (ug/L) - TW	2021/01/11	<mdl 0.5<="" td=""><td>5.0</td><td>No</td><td>No</td></mdl>	5.0	No	No
1,2-Dichloroethane (ug/L) - TW	2021/01/11	<mdl 0.5<="" td=""><td>5.0</td><td>No</td><td>No</td></mdl>	5.0	No	No
1,1-Dichloroethylene (ug/L) - TW	2021/01/11	<mdl 0.5<="" td=""><td>14.0</td><td>No</td><td>No</td></mdl>	14.0	No	No
Dichloromethane (Methylene Chloride) (ug/L) - TW	2021/01/11	<mdl 5.0<="" td=""><td>50.0</td><td>No</td><td>No</td></mdl>	50.0	No	No
2,4-Dichlorophenol (ug/L) - TW	2021/01/11	<mdl 0.2<="" td=""><td>900.0</td><td>No</td><td>No</td></mdl>	900.0	No	No
2,4-Dichlorophenoxy acetic acid (2,4-D) (ug/L) - TW	2021/01/11	<mdl 10.0<="" td=""><td>100.0</td><td>No</td><td>No</td></mdl>	100.0	No	No
Diclofop-methyl (ug/L) - TW	2021/01/11	<mdl 0.9<="" td=""><td>9.0</td><td>No</td><td>No</td></mdl>	9.0	No	No
Dimethoate (ug/L) - TW	2021/01/11	<mdl 1.0<="" td=""><td>20.0</td><td>No</td><td>No</td></mdl>	20.0	No	No
Diquat (ug/L) - TW	2021/01/11	<mdl 5.0<="" td=""><td>70.0</td><td>No</td><td>No</td></mdl>	70.0	No	No
Diuron (ug/L) - TW	2021/01/11	<mdl 5.0<="" td=""><td>150.0</td><td>No</td><td>No</td></mdl>	150.0	No	No
Glyphosate (ug/L) - TW	2021/01/11	<mdl 25.0<="" td=""><td>280.0</td><td>No</td><td>No</td></mdl>	280.0	No	No
Malathion (ug/L) - TW	2021/01/11	<mdl 5.0<="" td=""><td>190.0</td><td>No</td><td>No</td></mdl>	190.0	No	No
2-Methyl-4-Chlorophenoxyacetic Acid (MCPA)	2021/01/11	<mdl 10.0<="" td=""><td>100.0</td><td>No</td><td>No</td></mdl>	100.0	No	No
(ug/L) - TW					
Metolachlor (ug/L) - TW	2021/01/11	<mdl 3.0<="" td=""><td>50.0</td><td>No</td><td>No</td></mdl>	50.0	No	No
Metribuzin (ug/L) - TW	2021/01/11	<mdl 3.0<="" td=""><td>80.0</td><td>No</td><td>No</td></mdl>	80.0	No	No
Monochlorobenzene (Chlorobenzene) (ug/L) - TW	2021/01/11	<mdl 0.5<="" td=""><td>80.0</td><td>No</td><td>No</td></mdl>	80.0	No	No
Paraquat (ug/L) - TW	2021/01/11	<mdl 1<="" td=""><td>10.0</td><td>No</td><td>No</td></mdl>	10.0	No	No
PCB (ug/L) - TW	2021/01/11	<mdl 0.05<="" td=""><td>3.0</td><td>No</td><td>No</td></mdl>	3.0	No	No
Pentachlorophenol (ug/L) - TW	2021/01/11	<mdl 0.2<="" td=""><td>60.0</td><td>No</td><td>No</td></mdl>	60.0	No	No
Phorate (ug/L) - TW	2021/01/11	<mdl 0.3<="" td=""><td>2.0</td><td>No</td><td>No</td></mdl>	2.0	No	No
Picloram (ug/L) - TW	2021/01/11	<mdl 15.0<="" td=""><td>190.0</td><td>No</td><td>No</td></mdl>	190.0	No	No
Prometryne (ug/L) - TW	2021/01/11	<mdl 0.1<="" td=""><td>1.0</td><td>No</td><td>No</td></mdl>	1.0	No	No
Simazine (ug/L) - TW	2021/01/11	<mdl 0.5<="" td=""><td>10.0</td><td>No</td><td>No</td></mdl>	10.0	No	No
Terbufos (ug/L) - TW	2021/01/11	<mdl 0.5<="" td=""><td>1.0</td><td>No</td><td>No</td></mdl>	1.0	No	No
Tetrachloroethylene (ug/L) - TW	2021/01/11	<mdl 0.5<="" td=""><td>10.0</td><td>No</td><td>No</td></mdl>	10.0	No	No
2,3,4,6-Tetrachlorophenol (ug/L) - TW	2021/01/11	<mdl 0.2<="" td=""><td>100.0</td><td>No</td><td>No</td></mdl>	100.0	No	No
Triallate (ug/L) - TW	2021/01/11	<mdl 10.0<="" td=""><td>230.0</td><td>No</td><td>No</td></mdl>	230.0	No	No
Trichloroethylene (ug/L) - TW	2021/01/11	<mdl 0.5<="" td=""><td>5.0</td><td>No</td><td>No</td></mdl>	5.0	No	No
2,4,6-Trichlorophenol (ug/L) - TW	2021/01/11	<mdl 0.2<="" td=""><td>5.0</td><td>No</td><td>No</td></mdl>	5.0	No	No
Trifluralin (ug/L) - TW	2021/01/11	<mdl 0.5<="" td=""><td>45.0</td><td>No</td><td>No</td></mdl>	45.0	No	No
Vinyl Chloride (ug/L) - TW	2021/01/11	<mdl 0.2<="" td=""><td>1.0</td><td>No</td><td>No</td></mdl>	1.0	No	No

Distribution samples are tested quarterly for THM's and HAA's in accordance with O. Reg. 170/03.

	Sample Year	Sample Result	MAC	No. of Exceedances MAC 1/2 MAC	
Distribution Water					
Trihalomethane (THM): Total (ug/L) Annual Average - DW	2021	18.25	100.00	No	No
Haloacetic Acid (HAA): Total (ug/L) Annual Average - DW	2021	6.93	80.00	No	No

Additional Legislated Samples

No additional sampling required.

Major Maintenance Summary

Description

- Generator PM, fuel spill containment
- Chlorine pump parts and rebuild kit
- Turbidity analyzer purchased, to be installed in 2022
- Flow meter Well #2 replaced
- Standpipe mixer rebuild
- Rebuild 4 hydrants

Appendix A

WTRS Submission Confirmation

